

EXTRA LARGE TREE STORAGE BAG

IMPORTANT, RETAIN FOR FUTURE REFERENCE: READ CAREFULLY

For assistance with assembly, replacement parts or to activate your warranty: www.SantasBags.com | Support@VillageLighting.com

2018 All Rights Reserved * Property of Village Lighting Co. | Intended for indoor use

How to Load your Christmas Tree Make sure your tree is disassembled and the sections are fully compressed.



MODEL #: SB-10133

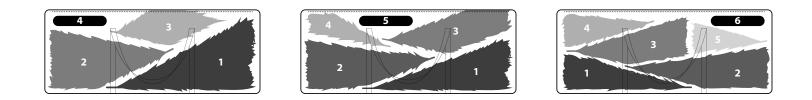
Three Section Tree

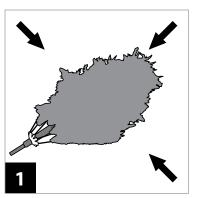


Four Section Tree

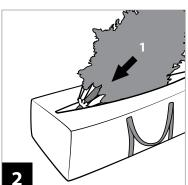


Five Section Tree

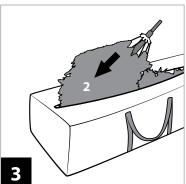




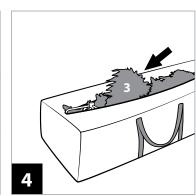
Disassemble your tree and fully compress the sections.



Insert the largest tree section into the bag.

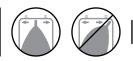


Insert the next largest tree section opposite of the first.



Insert the tree top and stand in the remaining space.





To avoid tearing the bag with your tree trunk make sure to place trunk centered in the bottom of the bag near the wheels.